ESG Disclosure A perspective from S&P Global Ratings

Pierre Georges

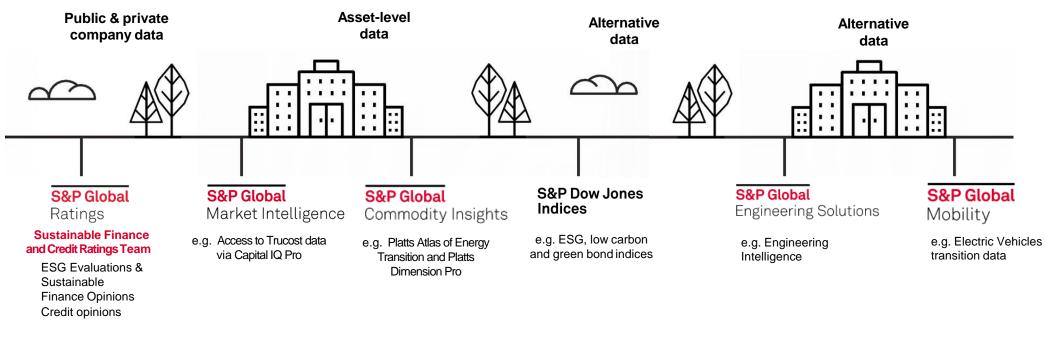
Global Head of ESG in Credit Corporate & Infrastructure Ratings



June 2022

S&P Global Ratings

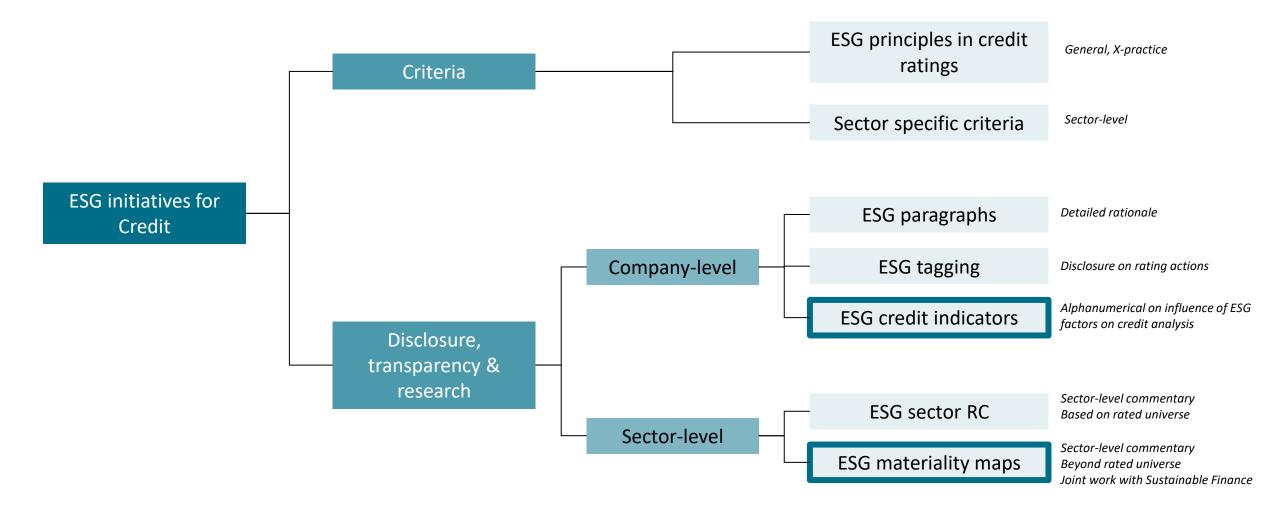
Where And How Do We Look At ESG Within S&P Global







Our ESG In Credit Initiatives

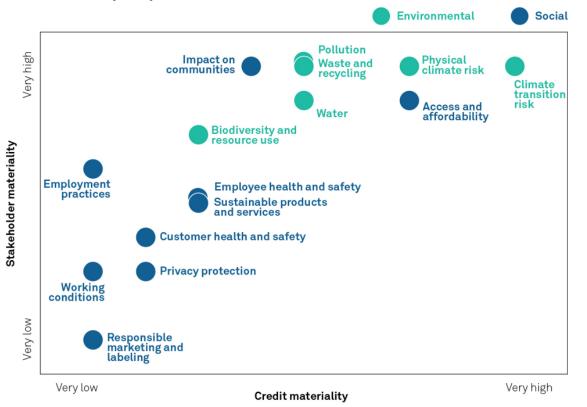


S&P Global Ratings

ESG Sector Materiality Maps | Key Benefits

Example #1 –

ESG materiality Map For Power Generators Sector



The materiality map provides an illustration at a point in time, of our findings on the relative materiality of certain environmental and social (E&S) factors, from both the stakeholder and credit perspectives, for the sector. It does not represent any new analytical approach to the treatment of E&S factors in our credit ratings. See our ESG Criteria for more information on how we incorporate the impact of ESG credit factors into our credit ratings analysis. Source: S&P Global Ratings.

Visual representation of the factors that we believe could be most impactful to the sector based on our research

Identify and rank the most material ESG factors for both ESG Evaluation and Credit (upper-right), for a given industry and looking beyond the rated universe.

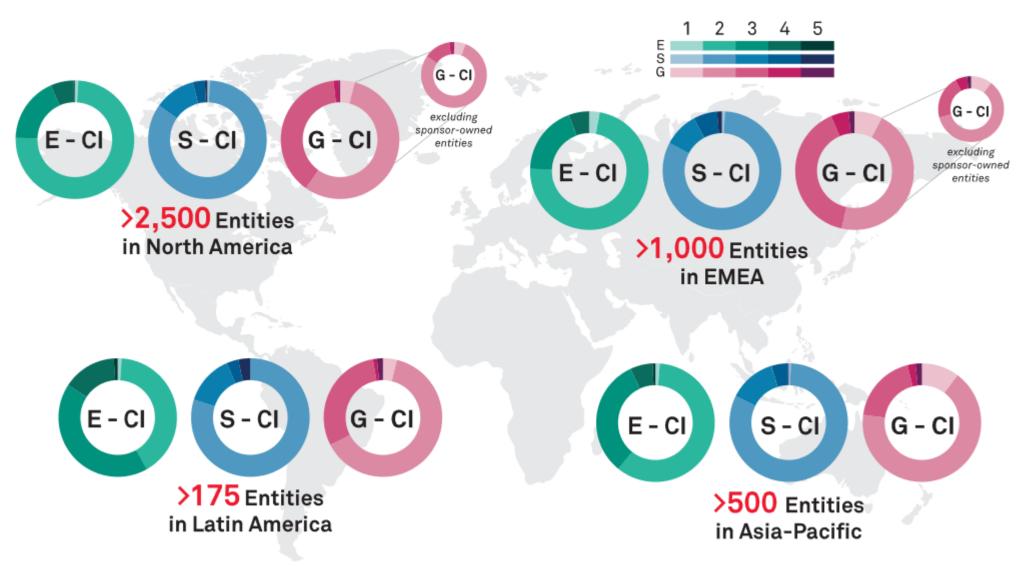
Help explain the **evolving and dynamic materiality** of ESG factors

May guide our discussions with market participants on ESG



ESG Credit Indicators

Applied to > 4,200 Corporate & Infrastructure (C&I) Credit Ratings



The view from the ESG data user

